



IPPC Webinar How to use Systems Approach online tools

New IPPC Training Materials







Objective of the Systems Approach online tools

- Support development of integrated measures for managing pest risk in situations where single measures are insufficient.
- Assist NPPOs to build Systems Approach for pest risk management, as described in ISPM 14.
- Support new/continued market access by reducing pest risks to acceptable levels.
- Involve sector and build strong phytosanitary security in market access negotiations by providing a better understanding of the cumulative effect of individual phytosanitary measures applied at different points in the production chain.





Steps of Systems Approach online tools

- Step 1: Design Production/Pathway chain
- Step 2: Input background data to DSSA tool
- Step 3: List potential measures
- Step 4: Evaluate the measures
- Step 5: Involve interested parties into the process and develop acceptable systems approach
- Step 6: Use the result to built appropriately working Systems Approach





Sample trade case

- Exporting country: Israel
- Importing country: EU
- Commodity: Citrus L. fruits
- Quarantine pest: Thaumatotibia leucotreta







Figure 1: Life cycle of *Thaumatotibia leucotreta* (Sources: (top) JH Hofmeyr, Citrus Research International, Bugwood.org; (right) Marja van der Straten, NVWA Plant Protection Service, Bugwood.org; (bottom) JH Hofmeyr, Citrus Research International, Bugwood.org; (left) Todd M Gilligan and Marc E Epstein, Tort AI: Tortricids of Agricultural Importance, USDA APHIS PPQ, Bugwood.org)

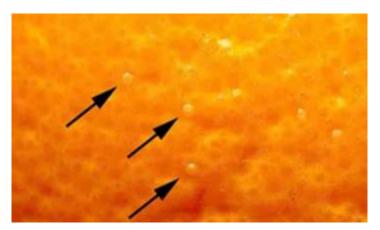


Reducing the pest risk: Israel trade case

We first needed to understand the production systems and the phytosanitary measures in place and then identify where the system could be improved:

- Process Production/Pathway chain
- Evaluate the efficacy and acceptability of available measures
- Identify where additional measures could be applied to reduce the pest risk to acceptable levels

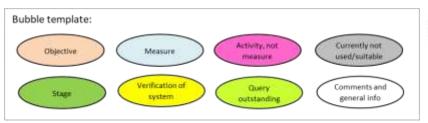


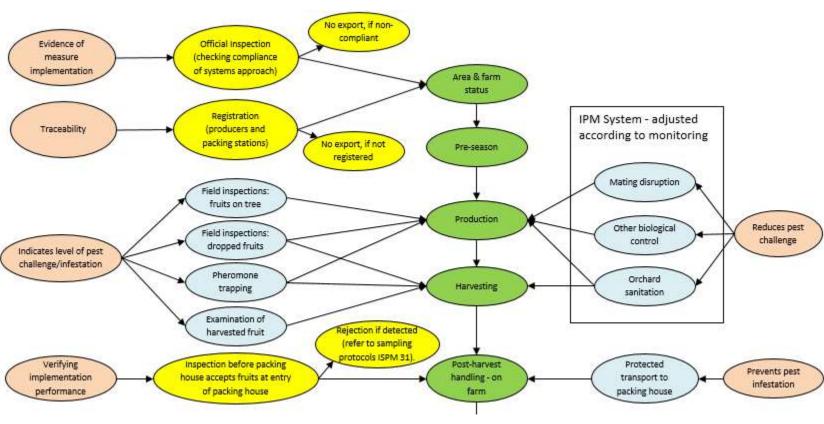




Production/Pathway Chain tool

- Excel tool to createProduction Chain Diagrams
- To visualize entire production chain to show how to reduce pest risks by introducing Systems Approach as well as indicating all measures
- Current stage of production chain can be seen in relation to involved sector










Decision Support for Systems Approach (DSSA) tool

- Excel-based tool that uses Visual Basic for Applications (VBA) macros
- Consists of three parts
 - Part A Background information
 - Part B Selection of Measures
 - Part C Evaluation of Measures
- Choose between Export or Import versions of the tool







Part A: Background information (sample)

		Description	Comment
A2.05	How easy is it to detect the key organism(s) on the commodity / pathway? For example can you recognise the symptoms or signs on the sample?	Moderately easy	Not so easy in the beginning of development stage; easy later when symptoms - yellowish brown spotts appears and on fallen ones; destructive sampling for mature larvae shall be done to find the pest, but it is possible to notice it without specific laboratory equipment although on fallen fruit or folliage difficult to detect since they are small, flat and in similar colour as the substrate.
A2.06	How easy is it to identify the key organism(s)? For example, is there an avalaible, reliable, accurate technique that has been agreed?	Difficult	Available specific pheromone traps for specific pests; appropriate protocols explaining morfology and pest aspects and personell experience and training (probably, if first pests confirmed by NPPO specialists as both - morfological and molecular identification are in place), knowledge by operators can be gained quickly to detect specific pest. Locations are important (where pest has been found), pest spread possibility shall be taken into account according to https://efsa.onlinelibrary.wiley.com/doi/epdf/10.2903/sp.efsa.2020.EN-1916 about identification risks. Problems with morfological identification that it can be done correctly by nonspecialist for adults, therefore it makes it more sophisticate.
A2.07	How well organised is the sector at risk in the importing country?	Very well organised	Good interception detecton and notification system, quick earl warning, developed outbreak system. Good laboratory system.
A2.08	Is there a way (current, feasible measures) to control or eradicate the regulated pest if it were to enter the importing country?	Yes	Appropriate legislation (under references page exact links to it) and its implementation in place for controls, interceptions and outbreaks.
A2.09	Are there mechanisms to help put in place measures across the sector?	yes	Protocols for improved monitoring, appropriate risk mitigation and suppression measures, inspections and examinations and supporting mechanisms, like registration and excludion of it if necessary for export to EU.

A2. Conclusions on key factors relating to risk management measures:

Key factors for risk management measures are: the pest biology, specifics in its detection and how to improve it, risk mitigation and suppression measures, stakeholder appropriate involvement in the work and for system control NPPO inspector appropriate involvement, appropriate registration systems creation specifically for export to EU. EU import requirements are to implement systems approach. Specific improvements are suggested by EFSA.

Part B: Selection of Measures (sample)

TABLE B1. List of ALL POSSIBLE measures that could be used in the production chain										
Area & farm status Pre-season		Production	Harvesting	Post-harvest handling - on-farm	Post-harvest handling - consolidated	Export	Arrival at importing country			
Registration (producers and packing stations)		Pheromone trapping	Pheromone trapping	Protected transport to packing house	Examination of harvested fruit during packaging	Official Inspection before export	Official Inspection at the point of entry in importing country (importing countries responsibility)			
Official Inspection (checking compliance of systems approach)		Field inspections: fruits on tree	Examination of harvested fruit	Inspection before packing house accepts fruits at entry of packing house	Examination of harvested fruit after packaging					
		Field inspections: dropped fruits	Field inspections: dropped fruits							
		Orchard sanitation Mating disruption	Orchard sanitation							
		Sterile insect technique								
		Atract and kill Virus based products								
		Other biological control								
		Insecticide treatment								
Pest free area (stand					Cold treatment (stand					
alone measure)					alone measure)					

Part C: Evaluation of Measures (sample)

ABI	LE C1. Indicators of Measure	s (Pest risk red	duction and Imple		Optional comments					
	Systems Approach	Contribution to pest risk reduction of infestation in exported consignment Maximum contribution to pest risk reduction achievable by the measure is:			Im	plementation st	andard			
	measures available (from Part B)				Implementation standard of the measure in the field is:			Interactions with other measures	Comments	Objective of measure
	(monificatio)	Rating Uncertainty Graphic		Graphic	Rating Uncertainty Graphic			1		
į	Registration (producers and packing stations)			1 0.0 2 0 0 0 0 0 0 0 0 0 0 0 0 0 0 0 0 0	Very high	Very low	14 14 14 14 14 14 14 14 14 14 14 14 14 1	Correlates well and have a great impact with implementation verification for systems approach	Crucial step for systems control	Traceability
i	Official Inspection (checking compliance of systems approach)			3 0 0 0 0 0 0 0 0 0 0 0 0 0 0 0 0 0 0 0	Very high	Very low	2.8 2.8 2.8 2.8 2.8 3.7 4.7 4.7 4.7 4.7 4.7 4.7 4.7 4.7 4.7 4	All measures in Systems approach are related and gives added value.		Evidence of measure implementation
	Pheromone trapping			1 1 1 1 1 1 1 1 1 1 1 1 1 1 1 1 1 1 1	High	Low	10 10 10 10 10 10 10 10 10 10 10 10 10 1		Protocol shall be followed. Relates to spatial distribution, size, timing, etc.	Indicates level of pest challenge/infest tion
iv	Field inspections: fruits on tree			10 10 10 10 10 10 10 10 10 10 10 10 10 1	Medium	Very low	2.5 - 2.5 -		Young pests may be unnoticable and holes may be small at the beginning and without coloration. Protocol shall be followed.	Indicates level of pest challenge/infest tion

UAU	TABLE C2. Indicators of Measures (Ability to verify effect of measures to that CP, Producer Acceptability, Sector acceptability, Societal acceptability)												
Г	Systems Approach measures available (from Part B)	Ability to verify effect of measures to that CP Ability to use the Control Point to adjust system is:			Producer acceptability Acceptability of the measure to producers is:			Sector acceptability Acceptability of the measure to the sector is:			Societal acceptability Acceptability of the measure to society is:		
		Rating	Uncertainty	Graphic	Rating	Uncertainty	Graphic	Rating	Uncertainty	Graphic	Rating	Uncertainty	Graphic





Results: Israel case study

- Production / Pathway chain diagrams helped the exporting and importing NPPOs to visualize entire production chain
- All measures that could be applied to the production chain were identified and weakest points were improved
- The contribution of these individual measures to pest risk reduction was evaluated
- The acceptability of the measures to producers, the sector and society was considered
- Additional phytosanitary measures were integrated into the systems approach
- Trade was re-established





Conclusion

- Systems Approach online tools help to:
 - Engage NPPOs, producers, and others in the sector in the process to develop systems approach in support of market access
 - Highlight the importance of applying integrated measures in a systems approach to reduce pest risk and support market access

Coming Together Is A Beginning. Working Together Builds Success.

Contact a facilitator in your region for help using these tools:

https://www.ippc.int/en/core-activities/capacity-development/phytosanitary-system/systems-approach/beyond-compliance-facilitators/#a







Thank you

IPPC Secretariat

Food and Agriculture Organization of the United Nations (FAO)

ippc@fao.org | www.ippc.int